BASALT & VOLCANIC STONE

SIZES

9" x 18" 15" x 30"

THICKNESS

1/2" 5/8" - Flamed & Brushed 19/32" - White Ash

FINISHES

Banded Carved Channeled Engraved Etched Flamed & Brushed Raw

COLORS

2

APPLICATION

Commercial/Residential Walls/Floors Interior/Exterior Wet/Dry Not Suitable for Pools

NOTE:


This tile is composed of basalt. Variations will occur from tile to tile and are inherent to the beauty of natural stone. The specifications shown above represent our current inventory. Custom sizes, colors and finishes are all available via special order. Contact us for a sample of our current assortment.




WHITE ASH 9" x 18"




BANDED 15" x 30"



CARVED 15" x 30"



CHANNELED 15" x 30"




ENGRAVED 15" x 30"



ETCHED 15" x 30"



FLAMED & BRUSHED 15" x 30"



FRAMED 15" x 30"



SHOWROOM

ORANGE COUNTY 9920 Research Drive Irvine California 92618 T 714 804 0038 F 714 804 0046 LOS ANGELES 8483 Melrose Avenue Los Angeles California 90069 T 323 951 9903 F 323 951 9909

Email us at info@soliusa.com for additional product information.

BASALT & VOLCANIC STONE

SIZE

3-1/2" x 14" 15" x 30" 24" x 24" 18" x 36"

THICKNESS

1/2"

FINISHES

Framed Honed New Wave Polished & Filled Striated* Zig Zag

COLORS

1

APPLICATION

Commercial/Residential Walls/Floors Interior/Exterior Wet/Dry Not Suitable for Pools


NOTE:

This tile is composed of basalt. Variations will occur from tile to tile and are inherent to the beauty of natural stone. The specifications shown above represent our current inventory. Custom sizes, colors and finishes are all available via special order. Contact us for a sample of our current assortment.

*This finish is not suitable for floor applications.




HONED 15" x 30"




NEW WAVE 18" x 36"



POLISHED & FILLED 24" x 24"



STRIATED 15" x 30"



ZIG ZAG 18" x 36"



SHOWROOMS

ORANGE COUNTY 9920 Research Drive Irvine California 92618 T 714 804 0038 F 714 804 0046 LOS ANGELES 8483 Melrose Avenue Los Angeles California 90069 T 323 951 9903 F 323 951 9909